### X-Altra Mini II PCB Dimensions

This information is provided for builders wishing to use individual X-Altra Mini
II boards in their own projects.

To buy PCB's please visit the X-Altra Mini II Home Page

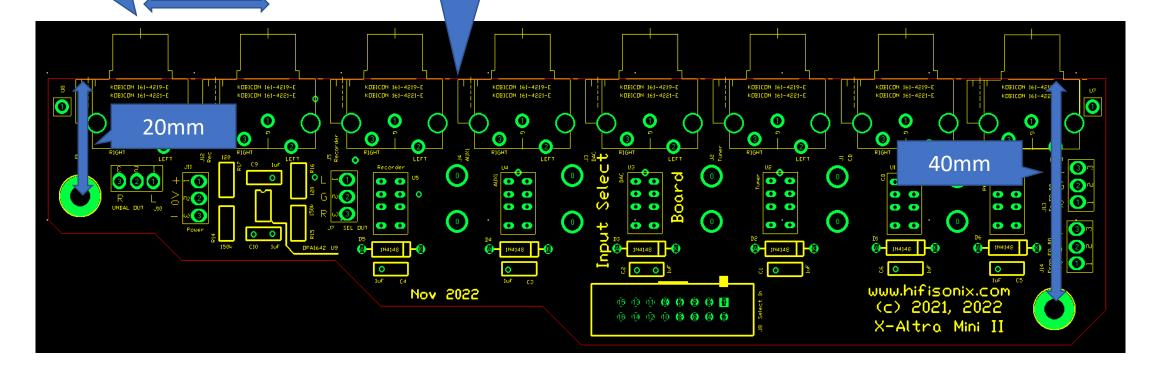
All mounting holes are 3.5mm in diameter to accept M3 mounting hardware except where noted

www.hifisonix.com

Kobicon RCA connectors are 8 off on 22mm centres

Overall board dimensions are 184mm wide by 47mm high

## Input Relay Select Board



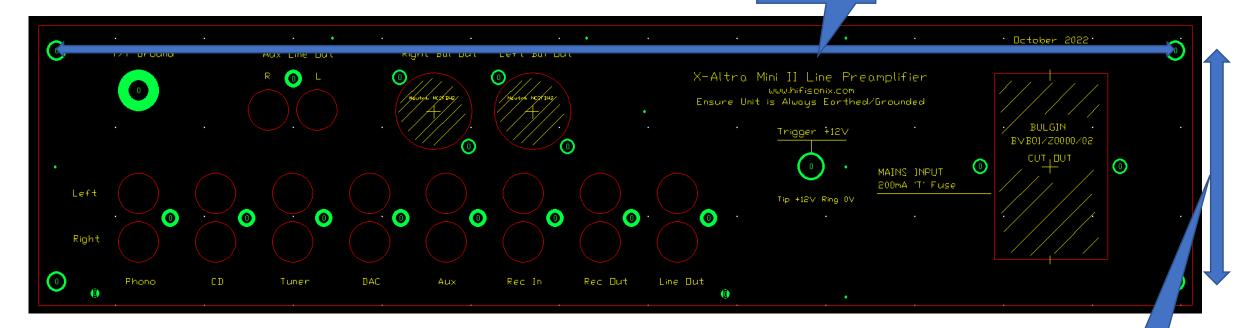
Mounting hole centres are 168mm apart

This board screws directly onto the rear panel with 8 off No. 4 x 1/2" (2.77mm x 12.5mm) self tapping www.hiPhilips Head screw - see next slide

PCB dimensions are 330mm x 80mm

#### X-Altra Mini Rear Panel

Hole centres 320mm



Hole centres 66mm

Balanced Line Amp

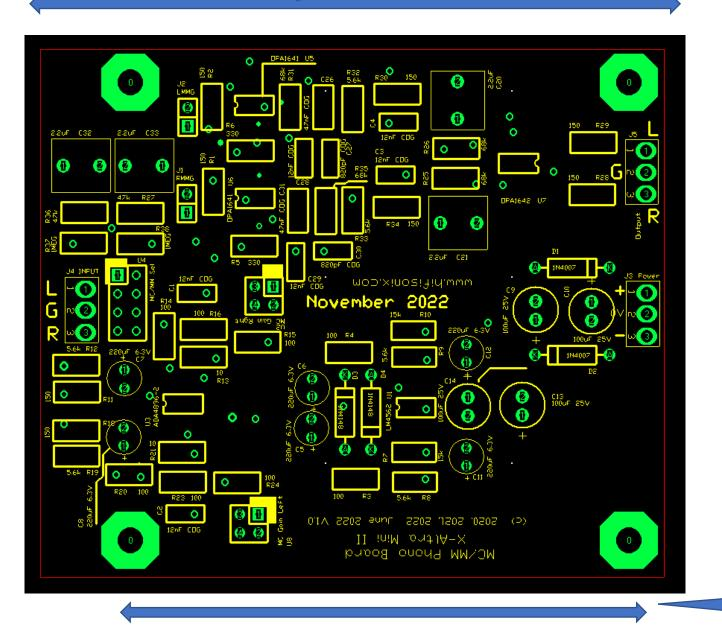
Hole centres 68mm

www.hifisonix.com

4

#### MC/MM Phono Amp

72mm



Hole centres 62.5mm

Hole centres 68mm

## Discrete Line Amp

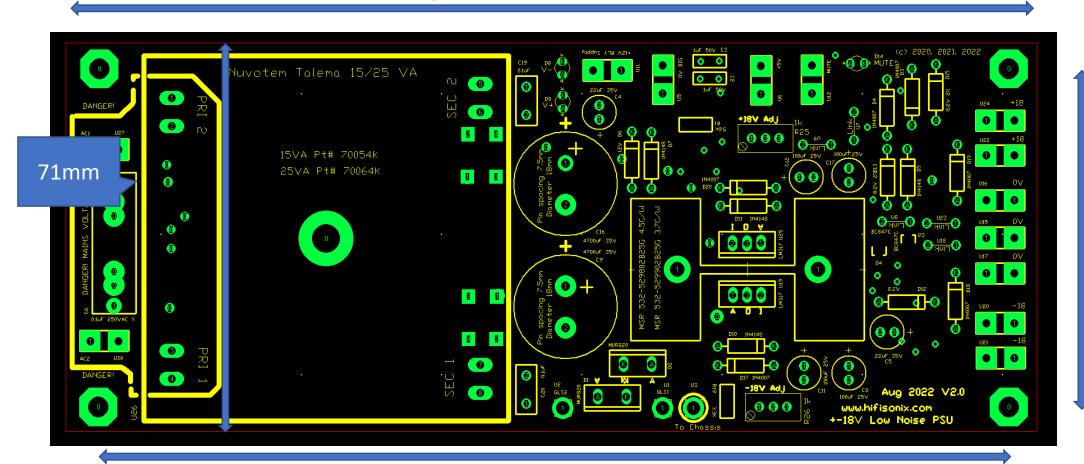
Hole centres

62.5mm

Hole centres 68mm

72mm

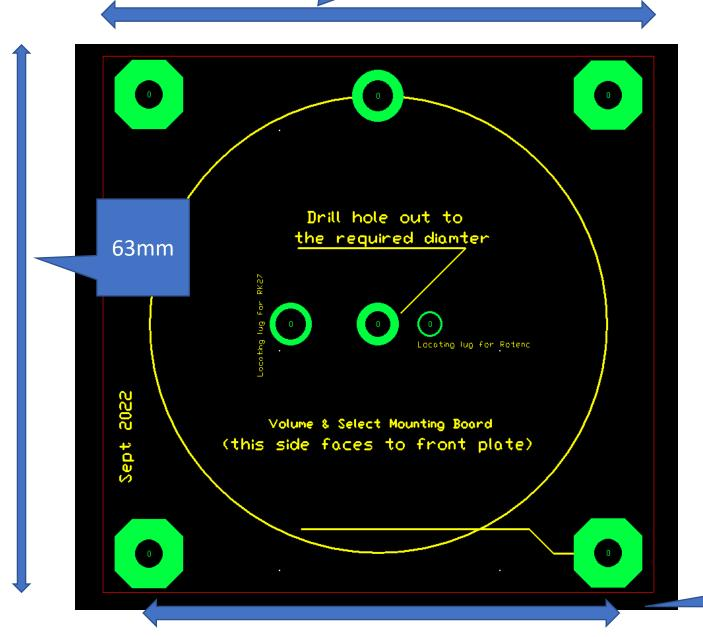
#### **Standard PSU**



176mm

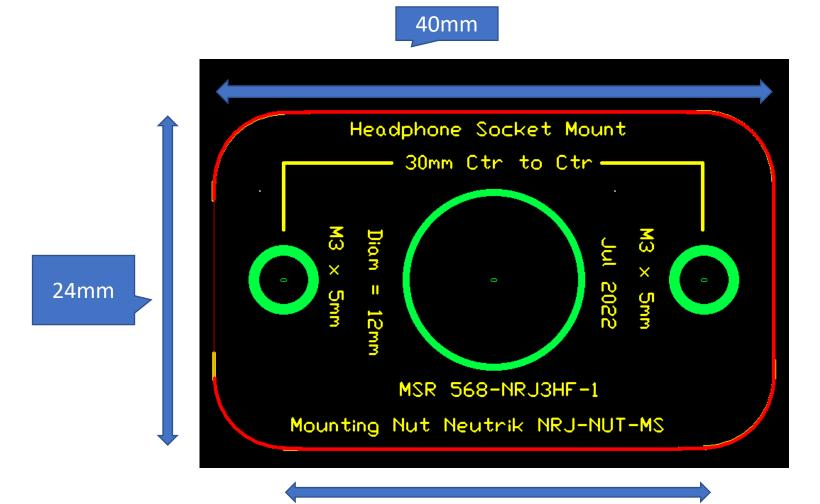
Hole centres 61mm

Hole centres 165mm



# Volume and Select Mounting Board (2 off required to build an X-Altra Mini II)

All 4 Hole centres 53mm



Neutrik
Headphone
socket Mtg
board

Hole centres 30mm

(c) 2020, 2021 www.hifisonix.com

## HPA-1 class A Headphone Amp

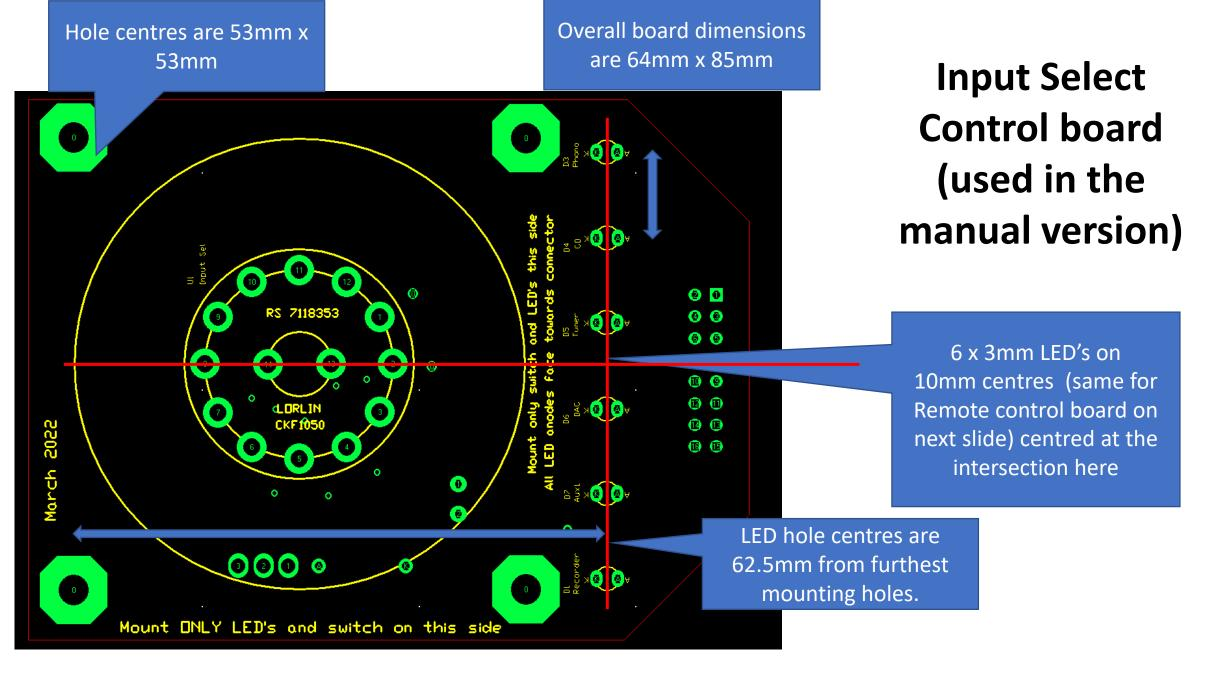
**@0**3

X-Altra Mini ]] Class A Heodphone Amplifier

73mm

Hole centres 64mm

Hole centres 68mm



Hole centres are 53mm x 53mm

Overall board dimensions are 64mm x 112mm

## Remote Control board

